

11.6 4,847,515 Wood million MT 3,394,846 Soy Total 2023 IT imports of the commodity groups displayed from non-EU Palm oil 1,787,067 countries Coffee 624,613 13396 463,266 Rubber of the total 2023 non-EU 344,465 Cattle import volumes of the seven commodity groups covered 118,021 Cocoa under the EU Deforestation Regulation were imported by 1,000,000 2,000,000 3,000,000 4,000,000 5,000,000 0 Italy. Volumes imported by Italy in 2023 (MT)

Italy is one of the top-5 EU importers of the commodities listed. In 2023, Italy was the third largest importer of the 76 products considered that originate from non-EU countries.

In the table on the right, the import volumes displayed per commodity group include all the products covered under the Regulation in each of these groups. The percentages indicate Italy's share of total non-EU imports into the EU27.

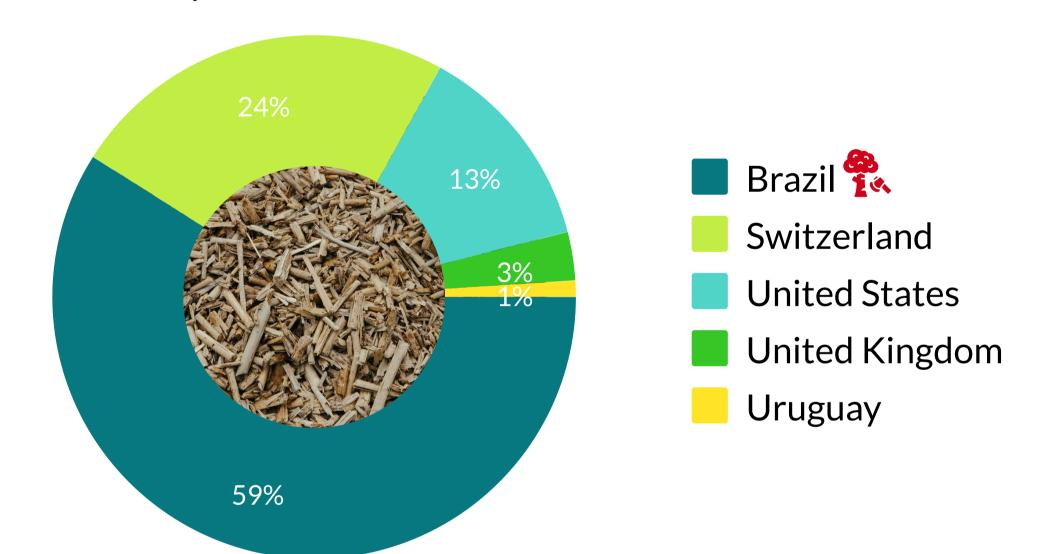
Commodity Group		Total non-EU imports by EU27 in 2023 (MT)	IT share of total non-EU imports in 2023 (%)
00	Wood	42,086,940	11.5%
OF	Soy	29,184,625	11.6%
	Rubber	6,325,275	10.7%
The state of the s	Cattle	680,385	50.6%
*	Palm oil	9,522,653	18.8%
	Coffee	2,744,844	22.8%
	Cocoa	2,688,501	4.4%
	TOTAL	93,233,223	12.7%



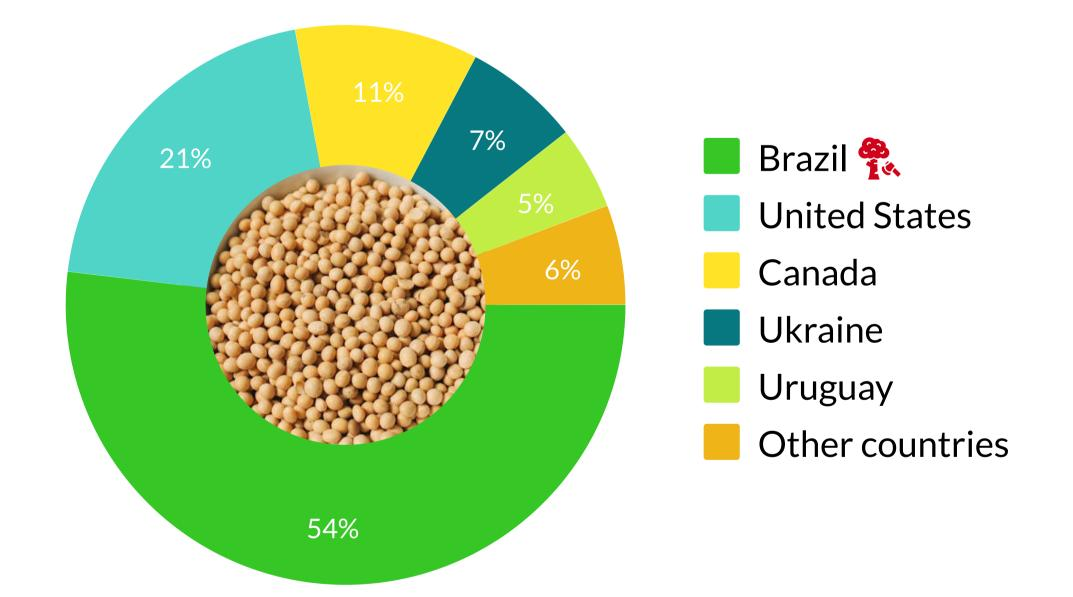
EU Member State Profile | September 2024

EU Member State Profile | September 2024

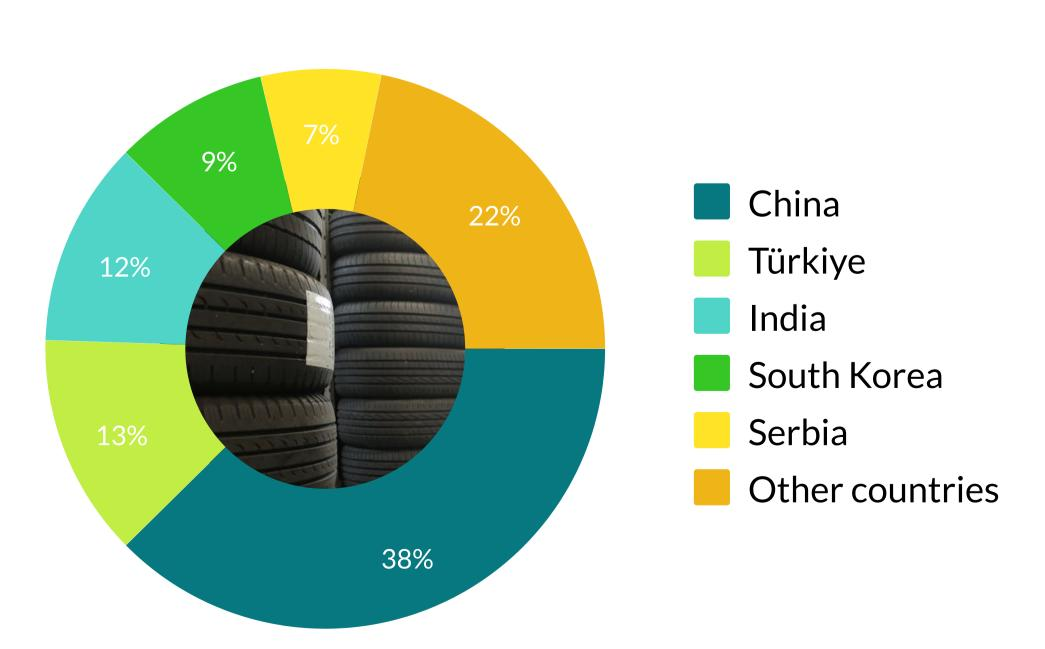
HS 47 - Pulp of wood



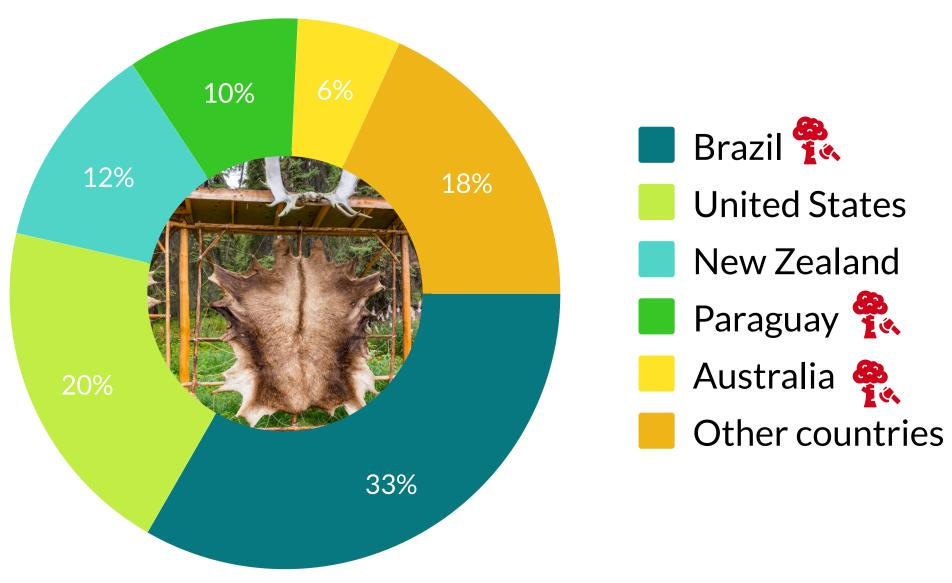
HS 1201- Soy Beans



HS 4401 - New Pneumatic tyres



HS 4104 - Cattle Tanned or crust hides and skins








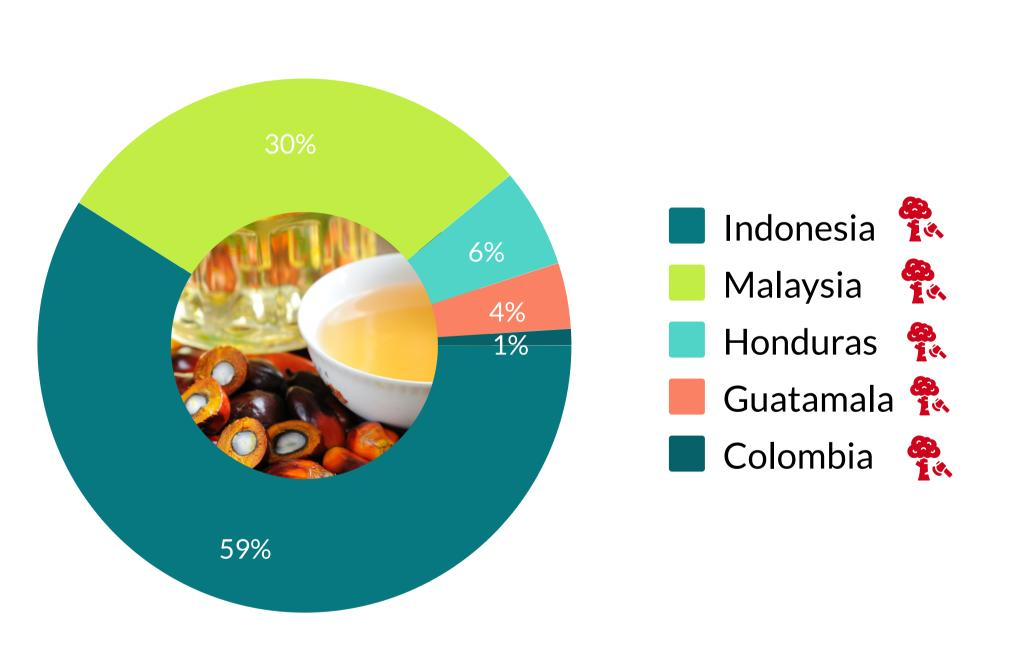
The European Climate Foundation has supported the development of EU Member State profiles. Responsibility for the information and views set out in this report lies with the authors. The European Climate Foundation cannot be held responsible for any use which may be made of the information contained or expressed therein.



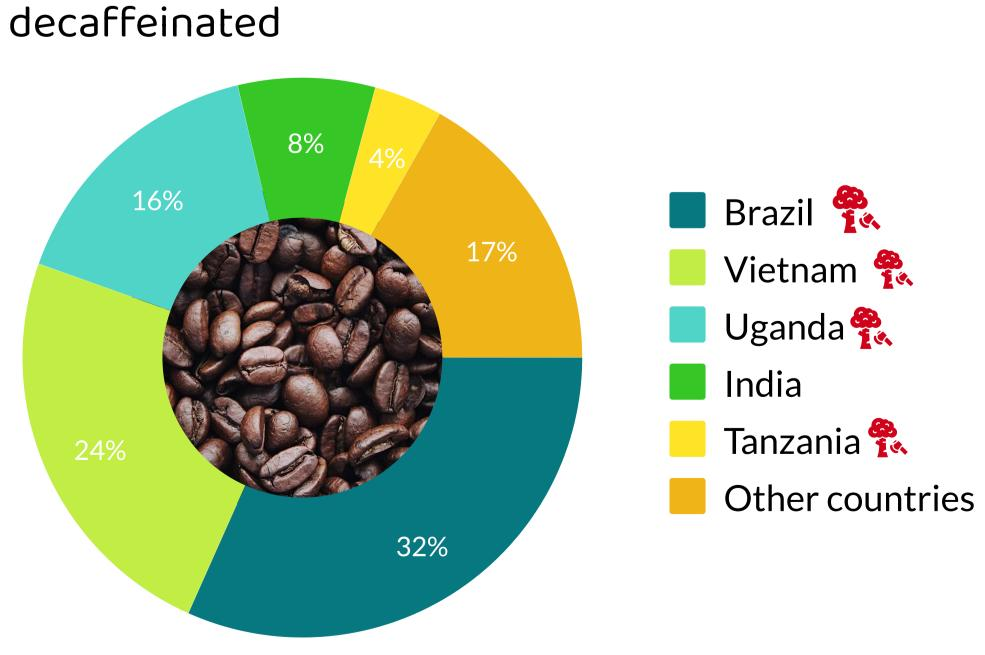


The pie charts show only the number one product per commodity group that is most imported in the Italy. The charts also display the non-EU countries that supply 1% or more of such products to the Italy. The "red tree" icon highlights potential deforestation risks in the respective supplier countries.

HS 1511- Palm oil and its fractions



HS 0901 - Coffee, whether or not roasted or



HS 1806 - Chocolates and other food preparations containing cocoa

